City of Austin Aquatic Master Plan Community Presentations

June, 2017





Master Plan Purpose

- Develop a planning tool to guide the 20 year vision for Austin's Aquatic System
- Plan for an Equitable and Sustainable aquatic system
- The Master Plan provides:
 - A tool to evaluate the suitability of existing and potential pool sites for current or future aquatic facilities
 - A process to establish sustainability benchmarks to determine the short and long term recommendations for pool operations & facilities
 - A long range plan based upon public engagement and a long term sustainable model
 - Model aquatic amenities and features to meet the current and future needs of Austin residents
 - Recommendations for environmental and fiscal sustainability

Public Engagement - Phases I-III

13,000

Total Participants



27



Neighborhood Sessions



Public Workshops



Focus Groups

11



Pool Listening Sessions

4,606



Completed Surveys

Current State of Austin Aquatics

\$\$\$\$

>50+

ADA/Health

Underserved

To fix existing pools

Average age of pools





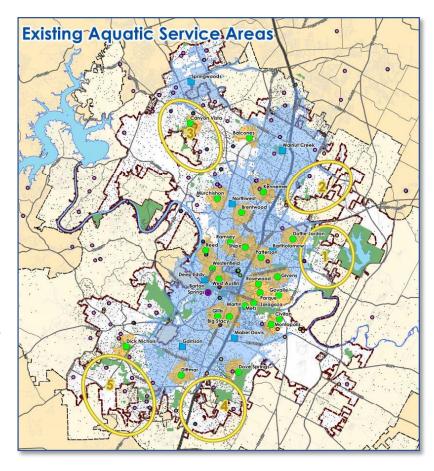




Missing

program opportunities





\$400K

25-30

Maintenance expenses Typical useful pool exceed budget life span





Proposed Aquatic Facility Classifications

| Classification | Service Area | Pool Square Feet Sizes | Features |
|---------------------------------------|----------------------------------|---|--|
| Neighborhood Pool | 20-minute walk 5-minute drive | 3,000 – 5,000 S.F. Zero depth entry; 25 m x 6-8 lanes | Recreation and Activity Pools |
| Community Pool | 10-minute drive | 5,000 – 7,000 S.F. Zero depth entry; 25 m x 6-8 lanes | Recreation and Activity Pools |
| Regional Aquatic Center | 15-minute drive | 7,000 – 12,000 S.F. 25-50 m long x 6-8 lanes | Interactive water play features, party/staff training room, youth fitness, may have 50 m length |
| Year-Round Basic Indoor Facility | 15-minute drive | 5,000 – 7,000 S.F. 25 yards x 6-8 lanes | Designed for training, fitness, and program use |
| Year-Round Premier Indoor Facility | 30-minute drive | Over 10,000 S.F. 50 m x 25 yds; Warm water pool; diving well | Designed for optimum training, fitness, competition, and program use |

What is a Sustainable System?

Facilities

- Equitably accessible
- Within functional life span (25-30 years)
- Environmentally sustainable and energy efficient
- Up to current codes/standards
- Conserves water

Budget/Cost

- Operate within approved budget
- Generates revenue to established goals

Staffing

- Manageable number of staff
- Comfortable working environment
- Promotes retainage of institutional knowledge
- Plans for succession and upward mobility

Maintenance/Operations

- Clean and safe pool environment
- Plans and budgets for scheduled equipment maintenance and replacement
- Centralized maintenance and storage
- Standardizes pool equipment
- Computerized, remote monitoring
- Minimizes unexpected major repairs

Programming

- Facilities conducive to programs
- Indoor year-round pools for training and programming
- Partnerships to promote water safety, programs, and to enhance outreach
- Instills a value of aquatics to future generations

Aquatic Facility Sustainability

Classification
% Deviation Above Baseline

Recommended Action

Evaluation Period

Sustainable

0% - 15% Deviation



Maintain operations; address all repair work to maintain at a sustainable level



Annual

Monitor

16% - 30% Deviation



Maintain operations; address minor repair work; consider options to maintain functionality for 1 season within sustainable range



Semi-Annual

Constrained

31% - 50% Deviation



Consider minor repair work needed to allow operation for 1 season within sustainable range; evaluate major repair work.



Monthly

Faulty >50% Deviation



Evaluate major repair work and develop repair estimate; consider repair if it results in additional 5 years at sustainable level; if not achievable, follow Master Plan recommendation



Monthly

Process for Determining Site Suitability

- Establish a methodology to rank the suitability of:
 - 1. existing aquatic facilities;
 - 2. potential sites for development;
 - 3. renovation, expansion, consolidation, maintaining, or decommissioning (closure) of aquatic facilities.
- Will be used as a guide regarding future decision making policies on status of aquatic facilities

Suitability Ranking Categories

- Demographics (14 Elements)
- Site (7 Elements)
- Location (11 Elements)
- Accessibility (9 Elements)
- Infrastructure (9 Elements)
- Environmental (11 Elements)
- Regulatory (12 Elements)
- Operations (5 Elements)

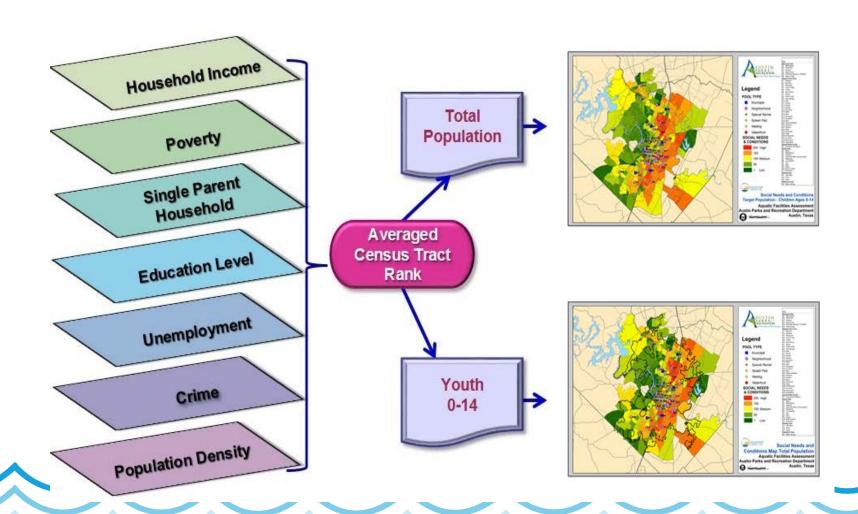
Higher Weight

Lower Weight

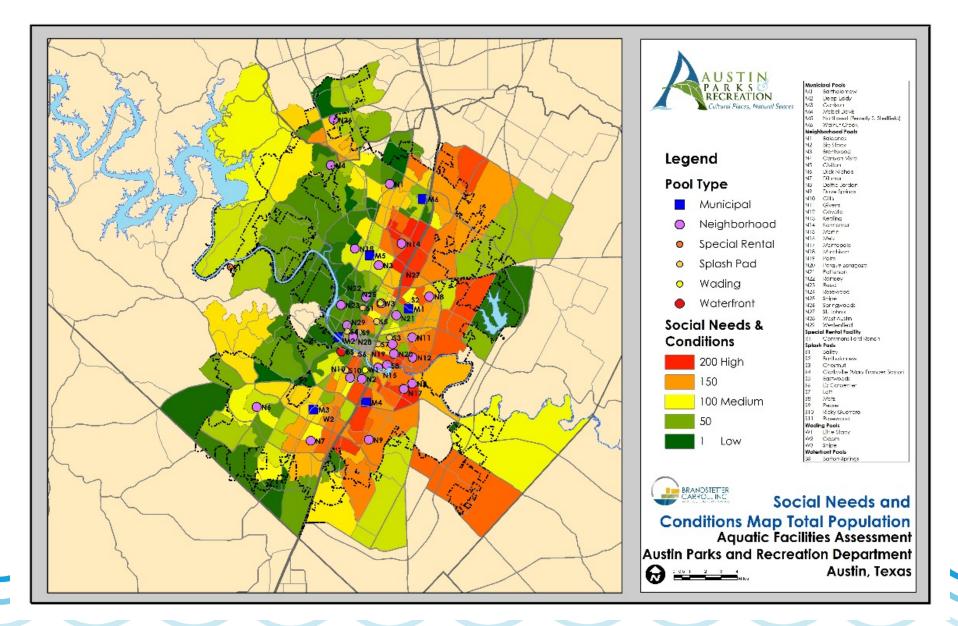
Social Needs and Conditions Index

Social Needs Factors

Composite Social Needs Index (weighted x2) Target Population Index (TPI) **Total Score Mapping**



Social Needs and Conditions Index



Ranking Example

| Aquatic Facility Site | | |
|---|-----------------------|--------|
| Criteria | Facility Potential | Givens |
| SITE SUITABILITY | Neighborhood | 64 |
| RATING SCORE | Community or Regional | 61 |
| RANKING AS AN UPDATED OR EXPANDED POOL ² | Neighborhood | 11 |
| | Community | 9 |
| | Regional | 8 |

Score out of 100 – Range 42-81 Score out of 100 – Range 49-71 Ranking of 34 sites Ranking out of 18 sites Ranking out of 9 sites

<u>Score</u> – A higher number = more suitable for renovation, redevelopment or expansion.

Rank – Rank compared to the others, with 1 being the highest/best

Steps to Completion

Draft Master Plan -

- Complete Recommendations that include:
 - A. Methods to achieve a more sustainable system
 - B. Capital cost projections and implementation plan
 - C. Pool classification based upon ranking system and analysis of the criteria elements
 - D. Maintenance and Operations recommendations
 - E. Program Recommendations
 - F. System of various sizes of facilities to serve Austin

Final Public Input on Process and Preliminary Recommendations -

- Public Meetings (June)
- Revision to the Draft Master Plan
- Final Master Plan (June 2017)